





The SSL Spot 600 is your all-inone fixture for theater, TV, and live events. With crisp framing, a powerful zoom range, and captivating visual effects, it offers unmatched performance with its 600W LED engine.

Featuring an innovative framing section with 8 independent blades, creating different shapes becomes effortless, regardless of the luminaire's position. The framing system's impressive rotation of ±45° adds further flexibility, allowing you to frame any object precisely to achieve your desired artistic vision.

Additionally, the specially designed gobos, animation wheel, and prism allow you to infuse mesmerizing visual effects and dynamic elements into your productions.

Elevate your productions to new heights with the unparalleled brilliance of the SSL Spot 600.



Tel: 022-23811823

Mob: +91- 9820022984

Technical Specifications

Optics	
Lamp	600W White LED
СТ	8000K/6500K
Life	20,000H
CRI	≥74 or:≥ 90 Power
Max power consumption	850W
Power supply	Electronic auto-ranging
Input voltage range	100–240V, 50-60Hz

Movement	
Pan movement	540°/630°optional (16bit)
Tilt movement	270° (16 bit)
Advanced motion system	auto repositioning, fast, quiet, and smooth

Colors	
CMY color mixing	
CTO linear	
CT1	2700K~8000K
CT2	2700K~6500K
1 Color wheel	7 dichroic filters + open

Gobos	
1 Rotating gobo wheel	6 interchangeable + open
1 Static gobo wheel	7 + open

Dimensions and weight	
Body size	290x390x740mm
Net weight	30kg



Tel: 022-23811823

Mob: +91- 9820022984

Features	
Rotating prism	5-facet prism
Focus	motorized focus
Shutter	electronic, variable from 1-25Hz or random
Dimming	0-100% linear dimming
Frost	0-100% linear adjustment
Zoom	7°-42° linear zoom
Animation wheel	special dynamic flame or water effect, etc
Framing system	with 8 independent blades, rotation of ±45°

Display	
LCD display with battery operated for fast addressing	
15 second standby auto lock	
Pan/ Tilt disengage (hold MENU and ENTER button)	

Software	
7 built-in program (optional)	
Upgrades: fast and convenient using uploaded over DMX	
Remote reset DMX address, fixture reset, sound control by DMX	
Run time of LED engine and fixture	
2 Control channel modes: 34/54 channels	


Other Specification	
Input signal isolation	
Optional installed wireless receiver	
Optional ArtNET control	
RDM compatible	



Tel: 022-23811823

Mob: +91- 9820022984

Animation Wheel



Static Gobo



















Rotating Gobos











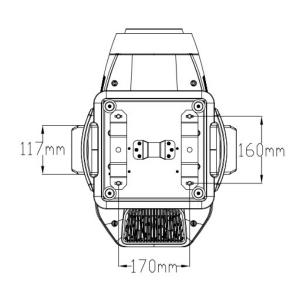


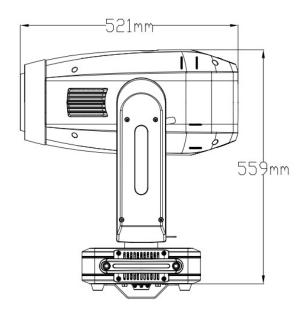


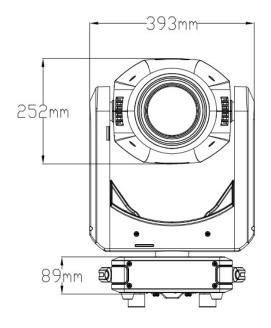
Tel: 022-23811823

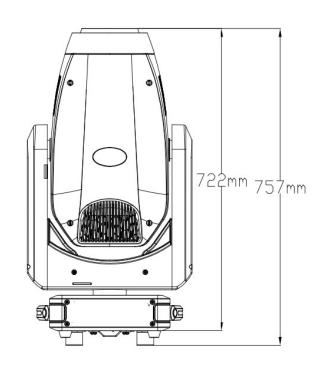
Mob: +91- 9820022984

Dimensions













Tel: 022-23811823

Mob: +91- 9820022984

Photometrics

